

I am pleased to be presenting to you today on behalf of all the team at Burson Group. Our business has grown significantly in the last year, with many staff joining us including those in the Aftermarket Network Australia (formerly Metcash Automotive). It is indeed a privilege to lead such a talented and dedicated group, a number of whom are here with us today.

Disclaimer

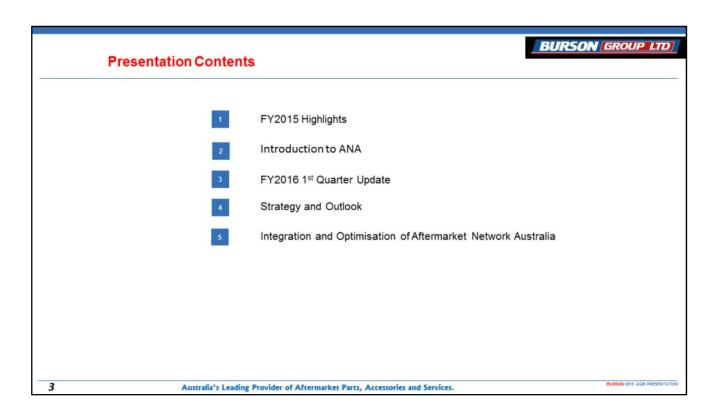
The material in this presentation has been prepared by Burson Group Limited ("Burson") ABN 80 153 199 912 and is general background information about Burson's activities current at the date of this presentation. The information is given in summary form and does not purport to be complete. Information in this presentation, including forecast financial information should not be considered as advice or a recommendation to investors or potential investors and does not take into account investment objectives, financial situation or needs of any particular investor. These should be considered, with or without professional advice when deciding if an investment is appropriate.

Persons needing advice should consult their stockbroker, solicitor, accountant or other independent financial advisor.

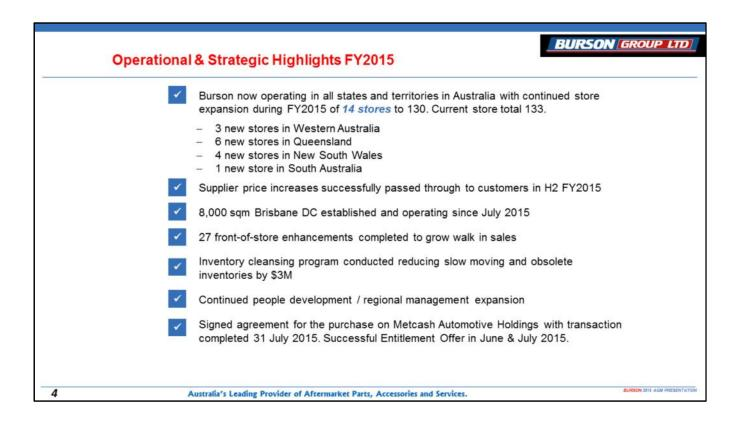
The release, publication or distribution of this presentation in certain jurisdictions may be restricted by law and therefore persons in such jurisdictions into which this presentation is released, published or distributed should inform themselves about and observe such restrictions.

This presentation does not constitute, or form part of, an offer to sell or the solicitation of an offer to subscribe for or buy any securities, nor the solicitation of any vote or approval in any jurisdiction, nor shall there be any sale, issue or transfer of the securities referred to in this presentation in any jurisdiction in contravention of applicable law.

Certain statements made in this presentation are forward-looking statements. These forward-looking statements are not historical facts but rather are based on Burson's current expectations, estimates and projections about the industry in which Burson operates, and beliefs and assumptions. Words such as "anticipates", "expects", "intends,", "plans", "believes", "seeks", "estimates", and similar expressions are intended to identify forwardlooking statements. These statements are not guarantees of future performance and are subject to known and unknown risks, uncertainties and other factors, some of which are beyond the control of Burson, are difficult to predict and could cause actual results to differ materially from those expressed or forecasted in the forward-looking statements. Burson cautions investors and potential investors not to place undue reliance on these forward-looking statements, which reflect the view of Burson only as of the date of this presentation. The forward-looking statements made in this presentation relate only to events as of the date on which the statements are made. Burson will not undertake any obligation to release publicly any revisions or updates to these forward-looking statements to reflect events, circumstances or unanticipated events occurring after the date of this presentation except as required by law or by any appropriate regulatory authority.




In my presentation I will cover the 2015 financial year highlights, an introduction to our new business, Aftermarket Network Australia, known as "ANA" and how our overall business now looks, the trading performance for the first quarter of the current financial year, our progress on the integration and optimisation of the ANA business and some comments on our strategy and outlook for the year.

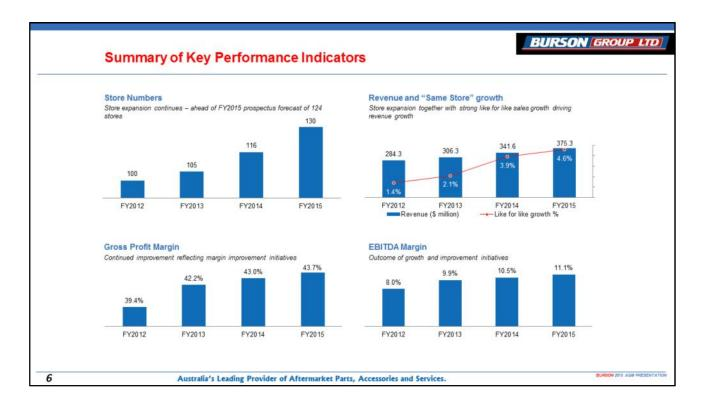


The 2015 was another very successful year for the group. As our Chairman has outlined, our trade based network, Burson Auto Parts, increased the number of stores to 130 at end of June 2015 and as of today we have 133 stores. This included our inaugural 3 stores in Western Australia, 6 in Queensland, 4 in New South Wales and 1 in South Australia. Since June we have added another 3 stores, including one in the Australian Capital Territory, which makes us a truly national business, with stores in every state and territory in Australia.

We were able to pass price increases fully onto our customers in the second half of 2015 financial year, open a new Distribution centre in Brisbane, refurbished 27 store showrooms, cleansed inventory and continued to expand our people development program.



Our Chairman covered the main financial highlights, with sales up almost 10% on the prior year, same store sales up 4.6%, Net profit after tax and earnings per share up strongly at 19.1%. We met or exceeded every key indicator. Our balance sheet also performed strongly with underlying net debt down and a low working capital to sales level of 11%.



We have a number of Key Performance Indicators in graphical form to illustrate the growth that Burson has been achieving. These show the growth in store numbers, same store sales, gross profit margin percentage and Earnings before interest, tax, depreciation and amortisation margin percentage (or EBITDA). We operate amongst the best contributing and most efficient auto parts businesses in Australia. Many companies would be very pleased to present graphs like these!

Looking at the trend of the key profit drivers can see they are all heading in the right direction.

Store numbers have grown from 100 to 116 over the last 2 years but by 35 since May 2011 or approximately 1 per month.

The positive trend in like for like growth demonstrates the success of the initiatives put into place such as range expansion and on-line ordering **[mention FY12??]**

Gross profit has increased by 3.6% since FY2012 reflecting approx. half the pricing initiatives put into place and business focus, as well as the impact of supplier negotiations.

The fact that CODB has remained relatedly stable means the higher gross margin % has largely flowed through to EBITDA % growing from 8% to 10.5% over the past 2 years. Top line growth will continue to drive profits but Whilst US benchmarks EBITDA % are mid teens and demonstrates the upwards potential of the business.

Introduction	n to ANA	AfterMarket NETWORK AUSTRALIA			BURSON GROUP L
 Burson Group acquire ANA) for \$283M effect 		ive Holding	gs (since r	enamed After	narket Network Australia or
 The acquisition is apprendiction 	proximately 20% EP	S accretive	on a full	year proforma	pasis*
	obarn, Autopro, Carp	oarts, Oppo	osite Lock		marketing network of 416 as brands) as well as ~3,000
 Core focus on; 					18
Retailing parts	& accessories (Autol	barn, Autof	Pro, Oppo	site Lock & C	rparts)
 Service worksh 	ops (Midas, ABS)				
Wholesale Ope	rations (ABG distrib	ution, ATAF	P, IBS, Pa	rtco, MCB & (armax)
Stocks over 130,000	SKU's with 10 Distril	bution Cen	ters (50,0	00 sqm's)	
 Business Size; 		End (1) Network Sales	ANA(2) Sales	Locations	HIDAS HIDAS
	Retail	\$400m	\$70m	331	
	Service	\$110m	\$20m	140	
	Wholesale/sales to franchisees	-	\$180m	10	
	- 1.31 2 103	\$510m	\$270m	481	
 Australia's largest aut (1) includes sales recorded in tranchise 		franchise	network		

I will provide a brief introduction to our new business, ANA.

ANA is a wholesaler and distributor of automotive parts, accessories and service to a marketing network of 416 stores. It has 416 mainly franchised stores as well as around 3,000 other aftermarket customers.

The core focus is on:

- Retailing parts and accessories through Autobarn, Autopro, Opposite Lock and Carparts.
- Service workshops through Midas and ABS, and
- Wholesale operations through ATAP, IBS, Partco, Garrmax, and MCB.
- The business stocks over 130,000sku's with ten distribution centres throughout Australia.

ANA is Australia's largest automotive franchised network.

Automotive Aft	ermarket Supp	oly Chain			BURS	DN <u>GRO</u>
The acquisition of AN complementary to tra						
Parts Manufacturer	Parts Wholesaler	Parts and Components Distributor	"Trade" I		End Vehicle Owner	
Vehicle Manufacturer			Original Equip Manufacturer I Workshop)ealer		
ŕ	Wholesaler and Importer	Trade Distributors	Chain Works	nops	Do-It-For-Me (DIFM)	
Parts Manufacturer		İ	Independe Workshop			
		Retail Distributors			Do-It-Yourself (DIY)	
BAP pre ANA	BAP following ANA acquis	sition]			

The acquisition was compelling as it now places Burson across the supply chain, as shown in this chart, and provides significant growth opportunities via every segment of the supply chain we now operate in.

Burson Group inclu	uding ANA		BURSON GROUP L
The Brands of	f the Group now compris	se;	
TRADE	RETAIL	SERVICE	WHOLESALE
BURSON AUTO PARTS	autObarn	MIDAS	Australian Automotive Distribution Group
	OTE/OTU5	ABS	
	opposite lock		
	(•CarParts		PARTCO
			ETALBLBLAUTAVAS
Austra	ia's Leading Provider of Aftermarke	et Parts, Accessories and Servi	CCS. OURSON 2015 AGM PRET

In summary, slide 8 shows the structure and brands that Burson Group now operates across the supply chain through trade, retail, service and wholesale.

(1)	6 – 1 st Quarter
	Completed the acquisition of ANA on 31 st July 2015.
	Transition is proceeding smoothly
	 ANA is operating largely stand-alone until optimisation review completed
	Delivering expected results
•	Added three stores in Burson Trade, including opening first store in ACT.
•	Sales up approx. 9% YOY in Burson Trade and 6% in ANA.
•	Solid start to year, with same store sales;
	Burson Trade at 3.9%
	ANA Autobarn stores at 3.7 %
•	Margins continue to be under competitive pressure but holding slightly ahead of FY2015 full year.
	 Direct import margin not yet recovered in marketplace
	Unsustainable competitive discounting buying business
	Australia's Leading Provider of Aftermarket Parts, Accessories and Services.

The first quarter of the 2016 financial year has been another massive few months for the Burson Group.

- We completed the acquisition of the ANA business, with a smooth transition. ANA is operating largely as a stand-alone business and is delivering the expected results, noting it is included since 1 August.
- We've added 3 stores to the Burson Trade business, including our first in the Australian Capital Territory.
- Burson Trade sales are up 9% year on year and ANA are up 6%.
- Same store sales are robust with Burson Trade up 3.9% and Autobarn up 3.7%.
- Margins continue to be under pressure in Burson Trade due to unsustainable discounting by competitors, buying business or attempting to restrict Burson's entry into new markets. Also, the wholesale business has been impacted by the devaluation in the Australian dollar, which has a short term impact. Despite these influences, overall margin is ahead of last year.



In integrating ANA with Burson Auto Parts, we have taken a measured approach, choosing to minimise any adverse impact on either business, given that both businesses produce excellent results in their own right.

We are achieving synergies where appropriate, have reviewed and reaffirmed the strategy for each segment of the business, and established 15 Optimisation projects which are being pursued. These optimisation projects are as shown, including procurement, freight, intercompany sales etc.

Our current plan is to update investors after the half year results with the progress on the optimisation projects, the timing and anticipated benefits.



Slide 12 reaffirms the strategy for our business, across Burson Auto Parts and ANA We are confident and excited at the range of excellent opportunities to continue to grow all of our business segments.

	BURSON GROUP LTD								
-	Outlook								
	Burson Auto (excluding ANA)								
	 Full year NPAT outlook for Burson excluding the ANA business is to grow NPAT by low double digit percentage 								
	 Target approximately 140 stores by 30 June 2016 (currently at 133 stores) 								
	 Expect same store sales growth of between 3% and 4% with reasonably steady margin 								
	 Competitive pressures exist but overall market opportunities remain favourable 								
	ANA								
	 FY2016 will include 11 months trading of ANA – similar run rate to FY15 								
	 Wholesale business impacted by exchange rate, offset by higher volumes in distribution business 								
	GROUP								
	 FY16 EPS growth percentage – mid teens Consistent with previous announcement of annualized 20% ANA will be included for 11 months – from 1 August 2015 								
13	Australia's Leading Provider of Aftermarket Parts, Accessories and Services.								

Our outlook remains positive and unchanged, with

- Burson Auto Parts to grow sales and NPAT at low double digit percentage;
 - o Achieving at least 140 stores by June 2016, with
 - Same store sales growth of 3% to 4% and reasonably steady margin
- ANA is expected to deliver in the 11 months it will be included this year with low double digit sales growth and a similar earnings level to last financial year. This trades off higher volume against the impact of the exchange rate.
- As a Group, EPS growth for Financial Year 2016 remains as previously indicated, in the midteens.

This is a fabulous business to be involved with, particularly given we are proudly Australian owned and operated, directly employing over 1,700 people around Australia and many more through our franchise network. Thank you to all our customers, staff, franchisees, suppliers and shareholders for your continuing support.

